Outline of the National Institutes for Cultural Heritage

The Independent Administrative Institution (IAI), National Institutes for Cultural Heritage, was formed in April 2007 through the merging of the IAI National Museums (Tokyo National Museum, Kyoto National Museum, Nara National Museum, and Kyushu National Museum) and the IAI National Research Institutes for Cultural Properties (Tokyo National Research Institute for Cultural Properties, and Nara National Research Institute for Cultural Properties), all of which share the same mission: the conservation and utilization of cultural properties. With the addition of the International Research Centre for Intangible Cultural Heritage in the Asia-Pacific Region, which was established in October 2011, the National Institutes for Cultural Heritage now comprise a total of seven individual institutions.

Japan's cultural properties are the precious assets of the Japanese people. In order to preserve and utilize these properties more effectively and efficiently under unified management, each of the seven existing institutions plays the following roles;

Tokyo National Museum

As Japan's foremost museum in the humanities field, Tokyo National Museum collects, preserves, manages, and displays cultural properties from across Japan and other Asian regions, while also conducting research and providing educational programs.

Kyushu National Museum

Kvushu National Museum collects preserves, manages, and displays cultural properties, while also conducting research and providing educational programs. The focus is on cultural assets related to Japan's cultural exchanges with other Asian regions.

International Research Centre for Intangible Cultural Heritage in the Asia-Pacific Region

This institution facilitates research for safeguarding endangered intangible cultural heritage (ICH) in the Asia-Pacific region, and collects and disseminates information relating to international trends in the safeguarding of ICH.

Kyoto National Museum

Kyoto National Museum collects, preserves, manages, and displays cultural properties, while also conducting research and providing educational programs. The focus is on works from the Heian period to the Edo period. a time when Kyoto was the capital of Japan.

Tokyo National Research Institute for Cultural Properties

Tokyo National Research Institute for Cultural Properties conducts research on Japanese cultural properties, utilizing a variety of methods. In addition to publicizing and utilizing the results of this research, as an International Center for cooperation, the institute also facilitates global research into the protection of cultural properties.

Nara National Museum

Nara National Museum collects, preserves, manages, and displays cultural properties, while also conducting research and providing education programs. The focus is Buddhist art and the cultural properties of Nara.

Nara National Institute for **Cultural Properties**

Located near the Nara Palace site, Nara National Research Institute for Cultural Properties conducts excavation and research projects related to the conservation and utilization of Cultural heritage such as sites. buildings and gardens, as well as cultural properties. preserved at major temples and shrines in the Nara and Kinki regions. The institute also provides advice and cooperates for research projects conductied across Janan



Tokyo National Museum



13-9 Ueno Park, Taito-ku, Tokvo, 110-8712 Phone: +81-3-3822-1111 http://www.tnm.jp/

Visitor Information

Hours: 9:30-17:00 (Last entry 30 min. before closing) Fridays, Saturdays and November 2 (Thurs.): open until 21:00 Weekends and holidays (Apr.-Sept.: open until 18:00)

Open until 22:00 on Sept. 22 (Fri.) and 23 (Sat., and also a national holiday) Closed: Mondays (If Monday is a national holiday, the museum will be open on that Monday and closed on the following Tuesday)

(The Museum will be open on April 3 (Mon.), May 1 (Mon.), Aug. 14 (Mon.), Oct. 10 (Tues.), and Dec. 25 (Mon.), and on March 26 (Mon.), 2018) December 26-January 1 for year-end holidays

Opening hours and the days on which the Museum is closed are subject to change due to Special Exhibitions and events.

Access



10 min. walk from the Ueno Park Exit of JR Ueno Station or from the South Exit of JR Uguisudani Station 15 min. walk from Ueno Station or Nezu Station (Tokyo Metro), or from Keisei Ueno Station (Keisei Electric Railway Keisei Line)

Admission: Adults: 620 (520) yen

University Students: 410 (310) yen

*() indicate prices for those in groups of 20 or more. *Additional charge is required for special exhibitions

*Persons with disabilities and one accompanying person are admitted free

*Persons over 70 and under 18 are admitted free to regular

*Admission to regular exhibitions is free on International Museum Day (May $\overline{18}$ or the following day if it falls on a Monday) and the Respect for the Aged Day (the third Monday of Sep-



Kyoto National Museum



527 Chava-cho. Higashiyama-ku. Kvoto 605-0931 Japan

Phone: +81-75-541-1151 http://www.kyohaku.go.jp/

Visitor Information

Collection Galleries Hours: 9:30-17:00

Special Exhibitions Hours: 9:30-18:00, extended to 20:00 on Fridays and Saturdays

(Open until 21:00 on Fridays and Saturdays in July, August and September) (Admission ends 30 minutes before closing)

Closed: Mondays (when Monday is a national holiday, the museum remains open on Monday and closes the following Tuesday); During the year-end and New Year holiday period in late December and early January; Please note that the Collection Galleries may be closed while Special Exhibitions are being

Nara National Museum



50 Noborioji-cho, Nara City Nara Prefecture 630-8213 Phone: +81-742-22-7771 http://www.narahaku.go.jp/

Visitor Information

Hours: 9:30-17:00 (Last admission is 30 minutes before closing)

Extended opening hours:

Extension upperming flours:
•Fridays and Saturdays (excluding Dec. 29 and 30), and Setsubun festival (Feb. 3): open until 20.00

Occasionally during Seasonal events in the Nara area

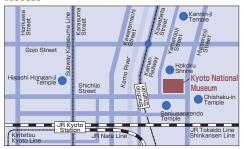
"Extended opening hours may be arranged for Special Exhibitions (including joint exhibitions); this will vary depending on the exhibition.

Closed: Mondays (except when National Holidays fall on Mondays, in which case the museum is

open on the holiday and closed the day after the holidays (excluding Feb. 13), and on New

Year's Day (January 1)
Please see the Museum website for up-to-date information.

Access



Transportation: By JR or Subway: Get off at Kyoto Station, From bus platform D1 take City Bus #100 or from bus platform D2, take City Bus #206 or #208. Get off at 'Hakubutsukan Sanjusangendo-mae' bus stop, in front of the museum. By Keihan Railway: Get off at Shichijo Station. Walk east along Shichijo (Nanajo) Street for about seven minutes to the museum. By Kintetsu Railway: Get off at Tanabasahi Station and transfer to Keihan Railway From Keihan Tanababashi Station and transfer to Keihan to Shichijo Station. Walk east along Shichijo (Nanajo)Street for about seven minutes to the museum.

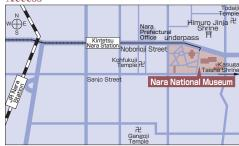
Individual of the museum.

By Hankyu Railway: Get off at Kawaramachi Station. Walk east over the bridge to the Kelhan Railway Gion Shijo Station. Take on Osaka-bound Kelhan train to Shichijo Station. Walk east along Shichijo(Nanajo) Street for a about seven minutes to the museum.

Parking: The museum has limited parking at an hourly rate. Please use public transportation whenever possible.

General: 520 (410) yen. University students: 260 (210) yen #Prices in parentheses are for groups of 20 or more #Free admission for seniors (70 and older) and children (under 17 or high school students).

rudents), readmission (to all exhibitions) for disabled pass holders and one assistant in additional charge is required for special exhibitions in additional charge is required for special exhibitions the periods when the Heisei hishinkan Wing is closed.



(Kintetsu Line) 15 min. from Kintetsu Nara Station (City Loop Bus) "Shinai Junkan" from JR or Kintetsu Nara Station to "Himuro Jinja / Kokuritsu Hakubutsukan" bus stop

Admission: Adults: 520 (410) yen
University Students: 260 (210) yen

**() indicates prices for those in groups of 20 or more


**An additional charge is required for special exhibitions

**Free admission (to all exhibitions) for disabled pass holders and one assistant

**Free admission (Exhibition from the Permanent Collection) for seniors (70
and older) and children (under 17 or high school students)

**Free admission to Exhibition from the Permanent Collection on Children's Day
(May 5), International Museum Day (May 18 or the following day if it falls on a
Monday), Respect for the Aged Day (the third Monday of September), Kansai
Culture Day, On-Matsuri Festival Owatari-shiki parade, and Setsubun (February 3)

Kyushu National Museum



4-7-2, Ishizaka, Dazaifu City, Fukuoka Prefecture, 818-0118 Phone: +81-92-918-2807 http://www.kyuhaku.com/

Hours: Sunday, and Tuesday-Thursday: 9:30-17:00 (Last admission at 16:30)
Friday and Saturday: 9:30-20:00 (Last admission at 19:30)
Closed on Mondays (except for National Holidays that fall on Mondays, in which case the museum is open on the holiday and closed the following Tuesday), and during the Year-end holidays

The Cultural Exchange Exhibition (Permanent Exhibition)

Admission: Adults: 430 (220) yen

Moults, 430 (220) yerl
W() indicate group prices (for paying visitors in groups of 20 or more)
An additional charge is required for special exhibitions

*Free admission for individual with disability certificate and one caretaker

*Free admission to the Cultural Exchange Exhibition (permanent exhibition) for individuals 70

years or older, under 18 years old, or who are high school students and below

*Free admission to the Cultural Exchange Exhibition on International Museum Day (May 18 or the following day if it falls on Monday) and Respect for the Aged Day



Nishitetsu rail line: From Nishitetsu Fukuoka (Tenjin) Station, take the Nishitetsu Tenjin Omuta Line to Nishitetsu Futsukaichi Station (approximately 13 minutes on the Limited Express. 17 minutes on an Express train), and transfer to the Nishitetsu Dazaifu Line (approximately 5 minutes) and get off at Nishitetsu Dazaifu Station. Approximately 10 minutes walk from Nishitetsu Dazaifu Station. "No extra charge is required for taking the Limited Express or Express train."

"No extra charge is required for taking the Limited Express or express train.

Jir rail line: From JR Hakata Station, take the JR Kagoshima Chuo Line (appress train.

Jir rail line: From JR Hakata Station, take the JR Kagoshima Chuo Line (approximately) 15 minutes on the Rapid train) and get off at Jr Futsukaichi Station. Transfer to Nishitetsu Futsukaichi Station by foot (12 min.) or bus (6 min.) Take the Nishitetsu Dazaifu Line and get off at Nishitetsu Dazaifu Station.

By car: By Kyushu Expressway, approximately 20 minutes drive from either Dazaifu I.C. or Chikushino I.C. via Takao Intersection. By Fukuoka Variakao Intersection.

By taxi: Approximately 15 minutes from JR Futsukaichi Station, or 30 minutes from Fukuoka Airport.

By Nishitetsu bus: From Hakata Bus Terminal (Bus Stop No. 11) take the bus to Dazaifu and get off at Nishitetsu Dazaifu Station (journey time is approximately 40 minutes). From the Station, it is approximately 10 minutes Naik to the Museum.



Tokyo National Research Institute for **Cultural Properties**



13-43 Ueno Park, Taito-ku, Tokyo, 110-8713 Phone: +81-3-3823-2241 http://www.toubunken.go.jp/

(JR Line) 10 min. from the South Exit of Uguisudani Station, 15 min. from the Ueno Park Exit of Ueno Station (Ginza or Hibiya Tokyo Metro Line) 20 min. from Ueno Station (Chiyoda Tokyo Metro Line) 20 min. from Nezu Station (Keisei Line) 20 min. from Nezu Station





Nara National Research Institute for Cultural **Properties**



247-1 Saki-cho, Nara City, Nara Prefecture 630-8577 Phone: +81-742-30-6733 http://www.nabunken.go.jp/

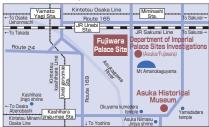
Access

Nara facilities



(Kintetsu Line) 10 min. from Yamato Saidaiji Station to the institute and the Nara Palace Site Museum (Nara Kotsu Bus from JR and Kintetsu Nara Stations) . from Nijocho stop to the Nara Palace Site

Asuka and Fujiwara sites



(Kintetsu Line) 20 min.by taxi from Yamato Yagi Station to the institute 20 min

by taxi from Kashihara Jingu Mae Station to the Asuka

by taxi from Kashinara Jingu Mae Station to the Asuka Historical Museum
From either Kintetsu Kashihara Jingu Mae Station or Kintetsu Asuka Station. take the Kame Bus and get off at the Asuka Historical Museum stop.
From JR/Kintetsu Sakurai Station, take the Nara Kotsu Bus and get off at the Asuka Historical Museum stop.

Visitor Information

Nara Palace Site Museum

Nara Palace Site Museum
Hours: 9:00-16:30 (Admission free; last admission at 16:00)
Closed: Mondays (except when National Holidays fall on Mondays, in which case the museum is open on the holiday and closed the following day instead) and over the New Year period
Note: Free guided tours by volunteers available hone: 0742-30-6753 (Collaboration Promotion Division)

Exhibition Room of Fujiwara Palace Site
Hours: 9:00-16:30 (Free admission)
Closed: During the New Year period and exhibition renewal periods
Phone: 0744-24-1122 Department of Imperial Palace Sites Investigations (Asuka and Fujiwara)

Asuka Historical Museum

Asuka historical Museum
Hours: 9:00-16:30 (Last admission at 16:00)
Closed: Mondays (except when National Holidays fall on Mondays, in
which case the museum is open on the holiday and closed the following day instead) and over the New Year period Admissions: Adults: 270 (170) yen University Students: 130 (60) yen

(i) indicate prices for those in groups of 20 or more *An additional charge is required for some special exhibitions *Persons with disabilities and one accompanying person

are admitted free

**Persons under 18 years, and school students (up to and including high school) are admitted free to regular

exhibitions Note:Guides available (free of charge, reservations required) Phone: 0744-54-3561 Asuka Historical Museum







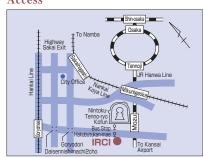


International Research Centre for Intangible Cultural Heritage in the Asia-Pacific Region (IRCI)



Sakai City Museum, 2 cho Mozusekiun-cho, Sakai-ku, Sakai City, Osaka 590-0802 Phone:+81-72-275-8050 http://www.irci.ip

Access



(JR Hanwa Line) 6 min. from Mozu Station