Outline of the National Institutes for Cultural Heritage

The Independent Administrative Institution (IAI) National Institutes for Cultural Heritage was formed in April of 2007 through the merging of the IAI National Museums (Tokyo National Museum, Kyoto National Museum, Nara National Museum and Kyushu National Museum) and the IAI National Research Institutes for Cultural Properties (National Research Institute for Cultural Properties, Tokyo and Nara National Research Institute for Cultural Properties), all of which share the same mission: the conservation and utilization of cultural properties. Subsequently, International Research Centre for Intangible Cultural Heritage in the Asia-Pacific Region was established in October 2011 pursuant to an agreement signed between the Japanese government and UNESCO

Japan's cultural properties are the precious assets of the Japanese people. In order to preserve and utilize these properties more effectively and efficiently under unified management, each of the seven existing institutions plays the following roles.

Tokyo National Museum

As Japan's representative museum in the humanities field, Tokyo National Museum collects, preserves manages and displays cultural properties from across Japan and other Asian regions, while also conducting research and pro viding educational programs.

Kyushu National Museum

Kvushu National Museum collects preserves manages and displays cultural properties, while also conducting research and providing educational programs. The focus is on cultural assets related to Japan's cultural exchanges with other Asian regions.

International Research Centre for Intangible Cultural Heritage in the Asia-Pacific Region

We facilitate research for safeguarding endangered intangible cultural heritage (ICH) in the Asia-Pacific region, and collect and disseminate information relating to international trends in the safeguarding of ICH.

Kyoto National Museum

The Kyoto National Museum collects, preserves, manages, and displays cultural properties, while also conducting research and providing educational programs. The focus is on works from the Heian period to the Edo period. a time when Kyoto was the capital of Japan.

National Research Institute for Cultural Properties, Tokyo

The National Research Institute for Cultural Properties, Tokyo, conducts research on Japanese cultural properties, utilizing a variety of basic, advanced and practical methods. In addition to actively publicizing and utilizing the results of this research, as an International Center for Cooperation, the institute also facilitates global research into the protection of cultural properties.

Nara National Museum

Nara National Museum collects preserves, manages and displays Cultural while also. conducting research and providing education programs. The focus is Buddhist art and the cultural properties of Nara

Nara National Institute for Cultural Properties, Tokyo

Located near the Nara Palace site, the Nara National Research Institute for Cultural Properties is engaged in excavation and research projects related to the conservation and utilization of Cultural heritage such as sites. buildings and gardens as well as cultural properties. preserved at major temples and shrines in the Nara and Kinki regions. The inst also advises and also advises and cooperates with research projects conductied across Japan

M Tokyo National Museum



13-9 Ueno Park, Taito-ku, Tokyo, 110-8712 Phone: +81-3-3822-1111 http://www.tnm.jp/

Access



(JR Line) 10 min. from Ueno or Uguisudani Station (Ginza or Hibiya Tokyo Metro Line) 15 min. from Ueno Station (Chiyoda Tokyo Metro Line) 15 min. from Nezu Station (keise iLine)15min. from Keisei Ueno Station

Visitor Information

- Hours: 9:30a.m. ~ 5:00p.m. (Last entry 30 Min. before closing) Fridays during Special Exhibitions (Apr. - Dec.): Open until 8:00p.m. Weekends and Holidays (Apr. - Sept.) open until 6:00p.m.
- Closed: Mondays*(*Open if a national holiday falls on Monday. Closed on the following Tuesday instead) Dec. 24 - Jan. 1 for year-end holidays

Admission: Adults: 620 (520) yen

University Students: 410 (310) ven *() indicate prices for those in groups of 20 or more. *Additional charge is required for special exhibitions *Persons with disabilities and one accompanying person are admitted free. *Persons over 70 and under 18 are admitted free to regular exhibitions. *Admission to regular exhibitions is free on International Museum Day (May 18 or the following day if it falls on a Monday) and the Respect for the Aged Day (the third Monday of September).





527 Chava-cho, Higashivama-ku, Kvoto 605-0931 Japan Phone: +81-75-541-1151 http://www.kyohaku.go.jp/

Visitor Information

Hours: 9:30-17:00

Special Exhibition Hours: 9:30-18:00, extended to 20:00 on Fridays (Admission ends 30 minutes before closing) Closed on Mondays

(When Monday is a national holiday, the museum remains open on Monday and closes the following Tuesday.

Access Kvoto Nationa Higashi Hongan-ji Shichijo Street Museum Chishaku-ir Temple JR Kyoto JR Toka Shinkans aido Line Isen Line

By JR or Subwa

by 0-H of studies) decified if At your Station, From bus platform D1 take City Bus #100 or from bus platform D2, take City Bus #206 or #208. Get off at "Hakubutsukan Sanjusangendo-mee" bus stop, in front of the museum. By Krahn Rahway Weath Rahway Get uff at Shichijo Station. Walk east along Shichijo (Nanajo) Street for about seven minutes to the

Intesenti By Kintetsu Railway Get off at Tarobabeshi Station and transfer to Keihan Railway From Keihan Tanbabashi Station take a Demachyang-Bhound train to Shichijo Station. Walk east along Shichijo (Nanajo)Street for about seven minutes to the museum. Ny Henrivan Railwaw.

By Hankyu I Get off at k J Halmay ; Kawaramachi Station. Walk east over the bridge to the Keihan Railway Gion Shijo Station Sakakbound Keihan train to Shichijo Station. Walk east along Shichijo(Nanajo) Street for a en minutes to the museum. Take on Usakebound Kentan train to Sitiliting Statuat, waik east awing Sitilitiyona ingori about seven minutes to the museum. Parking The museum has limited parking at an hourly rate. Please use public transportation whenever possible

General: 520 (410) yen University students: 260 (210) yen *Prices in parentheses are for groups of 20 or more *Free admission for high school students and younger children

Admission:





50 Noborioji-cho, Nara City Nara Prefecture 630-8213 Phone: +81-742-22-7771 http://www.narahaku.go.jp/

Visitor Information


The Nara Buddhist Sculpture Hall is closed for renovation from September 8, 2014 to April 2016 (scheduled). Hours: 9:30-17:00 (Last admission is 30 minutes before closing)

Hours: 9:30-17:00 (Last admission is 30 minutes before closing)
 Open until 18:00: July 18-September 23 and March 1-11,13,14
 Open until 19:00: Fridays from the last Friday of April to September 18 (except for July 3,10,17), August 5-15, December 17, the fourth Saturday of January, February 3, and March 12
 Open 9:00-18:00 during the Shösö-in Treasures exhibition period (open until 19:00 on Fridays, Saturdays, Sundays,and National Holidays)
 Closed: Mondays (except when National Holidays fall on Mondays, in which case the ballot and the period to day after the ballotay)

the museum is open on the holiday and closed the day after the holidays), New Year's Day (January 1)



Kyushu National Museum



4-7-2, Ishizaka, Dazaifu City, Fukuoka Prefecture, 818-0118

Phone: +81-92-918-2807 http://www.kyuhaku.com/

Visitor Information

Hours: 9:30-17:00 (Last admission at 16:30) Closed on Mondays (except for National Holidays that fall on Mondays, in which case the museum is open on the holiday and closed the following Tuesday), and during the Year-end holidays The Cultural Exchange Exhibition (Permanent Exhibition)

- Admission: Adults: 430 (220) yen University students: 130 (70) yen **() indicate group prices (for paying visitors in groups of 20 or more) **An additional charge is required for special exhibitions **Free admission for individual with disability certificate and one caretaker **Free admission to the Cultural Exchange Exhibition (permanent exhibition) for individuals 70 years or older, under 18 years old, or who are high school students and below **Free admission to the Cultural Exchange Exhibition on International Museum Day (May 18 or the following day if it falls on Monday) and Respect for the Aged Day

Access W Himuro Jinja Shrine H Nara Prefei Office underpass Kintetsu ara Station Noborioji Stre Kohfukuji Temple 관 Sanio Stre 권 Gango

(Kintetsu Line) 15 min. from Kintetsu Nara Station (City Loop Bus) "Shinai Junkan" from JR or Kintetsu Nara Station to "Himuro Jinja / Kokuritsu Hakubutsukan" bus stop

Admissions:

- Adults: 520 (410) yen University Students: 260 (210) yen *(() indicates prices for those in groups of 20 or more *&An additional charge is required for special exhibitions **Free admission (to all exhibitions) for disabled pass holders and one assistant *Free admission (to masterpiece exhibitions) for seniors (70 and older) and children (under 17 or high school students) **Free admission to masterpiece exhibitions on Children's Day (May 5), Interna-tional Museum Day (May 18 or the following day if it falls on a Monday), Re-spect for the Aged Day (the third Monday of September), Kansai Culture Day, On-Matsuri Festival Owatari-shiki parade, and Setsubun (February 3)



- By rait: Nishitetsu rail line: From Nishitetsu Fukuoka (Tenin) Station, take the Nishitetsu rail Ine: From Nishitetsu Fukuoka (Tenin) Station, take the Nishitetsu renin Omuta Line to Nishitets Fukuskaichi Station (approximately 13 minutes on the Limited Express, 17 minutes on an Express train), and transfer to the Nishitetsu Dazaifu Station. Approximately 10 minutes walk from Nishitetsu Dazaifu Station, "Please note that no extra charge is required for taking the Limited Express, 17 minutes or the Rapid train) and get off at Nishitetsu Dazaifu Station. "Please note that no extra charge is required for taking the Limited Express or Express train.
 Jr rail line: From JR Hakata Station, take the JR Kagoshima Chuo Line (approximately Station To get to Nishitetsu Dazaifu Station.
 By car: By Kyushu Expressway, approximately 20 minutes drive from Mizuki axit via Takao Intersection. By Fukuoka Urban Expressway, a proximately 20 minutes drive from Mizuki axit via Takao Intersection. By Fukuoka Urban Expressway, approximately 20 minutes drive from Mizuki axit via Takao Intersection. By Fukuoka Urban Expressway, approximately 20 minutes drive from Mizuki axit via Takao Intersection. By Fukuoka Urban Expressway, approximately 20 minutes drive from Mizuki axit via Takao Intersection. By Fukuoka Urban Urban Expressway, approximately 20 minutes drive from Mizuki axit via Takao Intersection Carban Expressway, approximately 20 minutes drive from Mizuki axit via Takao Intersection Carban Expressway, approximately 20 minutes drive from Mizuki exit via Takao Intersection Carban Expressway, approximately 20 minutes drive from Mizuki axit via Takao Intersection Carban Carb



FRTIE

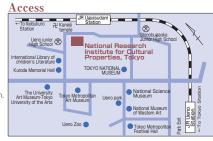
National Research Institute for Cultural Properties, Tokyo



13-43 Ueno Prak, Taito-ku 110-8713 Phone: +81-3-3823-2241 http://www.toubunken.go.jp/

(JR Line) 10 min. from the South Exit of Uguisudani Station,

(JH Line) 10 min. from the South Exit of Uguisudani Static J5min, from the Koen (Park) Exit of Ueno Station (Ginza or Hibiya Tokyo Metro Line) 20 min. from Ueno Station (Chiyoda Tokyo Metro Line) 20 min. from Nezu Station (Keisei Line) 20 min. from Keisei Ueno Station



Nara National Research Institute for Cultural Properties



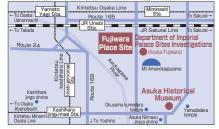
247-1 Saki-cho, Nara City, Nara Pre fecture 630-8577 Phone: +81-742-30-6733 http://www.nabunken.go.jp/

Access



(Kintetsu Line) 10 min. from Yamato Saidaiji Station to the institute and the Nara Palace Site Museum (Nara Kotsu Bus from JR and Kintetsu Nara Stations) min. from Nijocho stop to the Nara Palace Site Museum

Asuka and Fujiwara sites



(Kintetsu Line) 20 min.by taxi from Yamato Yagi Station to the institute 20 min by taxi from Kashihara Jingu Mae Station to the Asuka

by taxi from Kashinara Jingu Mae Station to the Asuka Historical Museum From either Kintetsu Kashihara Jingu Mae Station or Kintetsu Asuka Station, take the Kame Bus and get off at the Asuka Historical Museum stop. From JR/Kintetsu Sakurai Station, take the Nara Kotsu Bus and get off at the Asuka Historical Museum stop.

Visitor Information

- •Nara Palace Site Museum Hours: 9:00-16:30 (Admission free; last admission at 16:00) Closed: Mondays (except when National Holidays fall on Mondays, in which case the museum is
- open on the holiday and closed the following day instead) and over the New Year period Note: Free guided tours by volunteers available hone: 0742-30-6735 (Collaboration Promotion Division) • Exhibition Room of Fujiwara Palace Site

Hours: 9:00-1 6:30 (Free admission) Closed: During the New Year period and exhibition renewal periods Phone: 0744-24-1122 Department of Imperial Palace Sites Investigations (Asuka and Fujiwara)

Asuka Historical Museum
 Hours: 9:00-16:30 (Last admission at 16:00)
 Closed: Mondays (except when National Holidays fall on Mondays, in which case the museum is open on the holiday and closed the following day) and over the New Year period
 Admissions: Adults: 270 (170) yen
 University Students: 130 (60) yen
 *() indicate prices for those in groups of 20 or more
 *An additional charge is required for special exhibitions

**Ar aduation of a graph is required to special exhibitions **Persons with disabilities and one accompanying person are admitted free *Persons under 18 years, and school students (up to and including high school) are admitted free to regular exhibitions

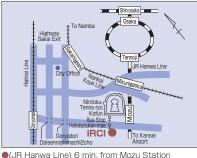
Note: Guides available (free of charge, reservations required) Phone: 0744-54-3561 Asuka Historical Museum





Sakai City Museum, 2 cho Mozusekiun-cho, Sakai-ku, Sakai City, Osaka 590-0802 Phone:+81-72-275-8050 http://www.irci.ip

Access



(Nankai Bus) 4 min. from Sakaishi Hakubutsukanmae